


MARKINGS and COLOR DETAILS

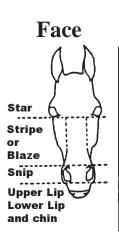
All white markings must be indicated on the drawings. Show all markings accurately. This is absolutely essential as a means of identification. If no markings exist, write "none" on Markings Details line below.


COLOR

Circle pony's color and pattern if spotted

BA:	Bay	GR:	Grey	WH:	White	
BL:	Black	PA:	Palomino	SP:	Spotted	
BN	Brown	BR:	Black Roan	T:	Tobiano	
BK:	Buckskin	AR:	Bay Roan	F:	Frame Overo	
CP:	Champagne	LR:	Blue Roan	S:	Splashed White	
CH:	Chestnut	HR:	Ches/Sor		Overo	
CR:	Cream		Roan	SA:	Sabino	
PE:	Perlino	HO:	Honey Roan			
CL:	Cremello	SO:	Sorrel	Please	Please see current rule book for	
DN:	Dun	SD:	Silver Dapple	subcategories of colors.		







Markings details _____



MFTPR RULES REGARDING REGISTRATIONS

(Responsibility for correctness of pedigree rests with the Owner)

Spotted Foals:

- 1. Two identical copies of one picture must be submitted with the Application for Registration form. NO POLAROID PICTURES WILL BE ACCEPTED.
- 2. Picture must show entire left side of horse's body (head, trunk, legs, feet). If horse is not spotted on the left side, send two additional photos of the right side to show spotted pattern.
- 3. Horse's entire body frame must be able to fit into a 3" wide by 2 1/2" high space. NO EXCEPTIONS.
- 4. Do not trim picture yourself. This will be done in the office.